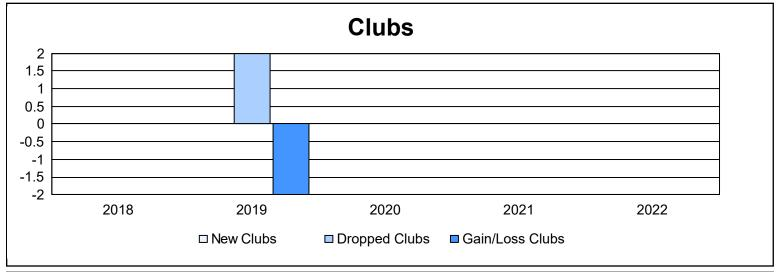
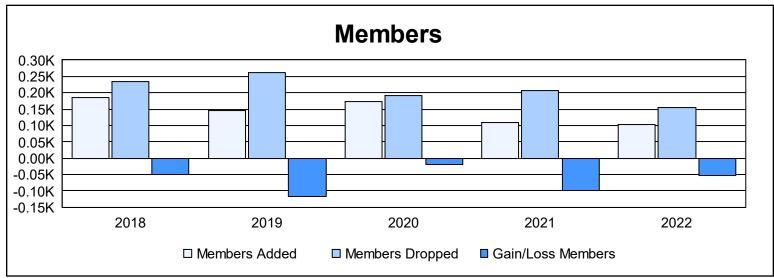
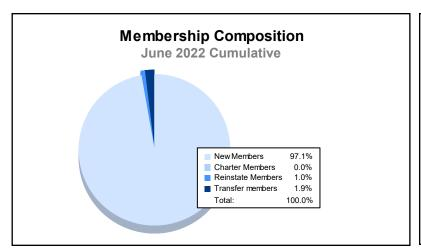
District 334 E As of June 2022 Cumulative

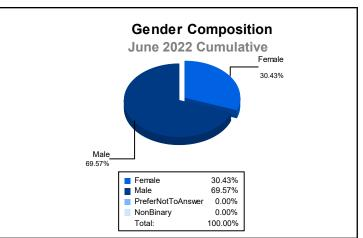
Year	New Clubs	Dropped Clubs	Gain/ Loss Clubs	New Members	Charter Members	Reinstate Members	Transfer Members	Total Member Added	Total Members Dropped	Gain/ Loss Members
2017-2018	0	0	0	176	0	7	1	184	235	-51
2018-2019	0	2	-2	139	0	3	5	147	263	-116
2019-2020	0	0	0	167	0	3	2	172	191	-19
2020-2021	0	0	0	104	0	4	0	108	206	-98
2021-2022	0	0	0	100	0	1	2	103	156	-53
Average	0	0	0	137	0	4	2	143	210	-67





MBR0065 Page 1 of 2 10/11/2022 7:46:36AM





MBR0065 Page 2 of 2 10/11/2022 7:46:36AM